iNOS Antibody

Catalog No: #33424

Package Size: #33424-1 50ul #33424-2 100ul



Orders: order@signalwayantibody.com Support: tech@signalwayantibody.com

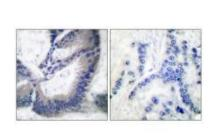
Description

Product Name	iNOS Antibody
Host Species	Rabbit
Clonality	Polyclonal
Purification	The antibody was affinity-purified from rabbit antiserum by affinity-chromatography using epitope-specific
	immunogen.
Applications	WB IHC IF
Species Reactivity	Hu
Specificity	The antibody detects endogenous levels of total iNOS protein.
Immunogen Type	Peptide
Immunogen Description	Synthesized peptide derived from human iNOS.
Target Name	iNOS
Other Names	NITRIC OXIDE SYNTHASE; INDUCIBLE; NITRIC OXIDE SYNTHASE; MACROPHAGE; NOS2A
Accession No.	Swiss-Prot: P35228NCBI Gene ID: 4843
SDS-PAGE MW	130kd
Concentration	1.0mg/ml
Formulation	Rabbit IgG in phosphate buffered saline (without Mg2+ and Ca2+), pH 7.4, 150mM NaCl, 0.02% sodium azide
	and 50% glycerol.
Storage	Store at -20°C

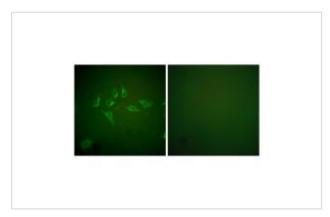
Application Details

Western blotting: 1:500~1:3000
Immunohistochemistry: 1:50~1:100
Immunofluorescence: 1:100~1:500


Images



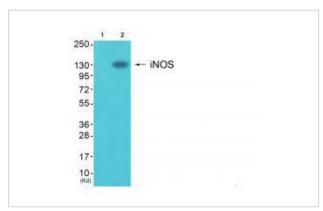
Immunohistochemical analysis of paraffin-embedded human lung carcinoma tissue using iNOS antibody #33424.



Immunofluorescence analysis of HepG2 cells, using iNOS antibody #33424.



Western blot analysis of extracts from Hela cells, using iNOS antibody #33424.



Western blot analysis of extracts from JK cells (Lane 2), using iNOS antiobdy #33424. The lane on the left is treated with synthesized peptide.

Background

Produces nitric oxide (NO) which is a messenger molecule with diverse functions throughout the body. In macrophages, NO mediates tumoricidal and bactericidal actions. Also has nitrosylase activity and mediates cysteine S-nitrosylation of cytoplasmic target proteins such COX2.

Rachel J. Jones, Am J Physiol Heart Circ Physiol, Jun 2007; 292: H2634 - H2642.

Katrin Linker, Nucleic Acids Res., Aug 2005; 33: 4813 - 4827.

Donna-Marie McCafferty, Donna-Marie McCafferty,

Lian-Qun Qiu, J. Am. Soc. Nephrol., Aug 2004; 15: 2066 - 2078.

Note: This product is for in vitro research use only and is not intended for use in humans or animals.