STAT3(Ab-705) Antibody

Catalog No: #21045

Package Size: #21045-1 50ul #21045-2 100ul #21045-4 25ul



Orders: order@signalwayantibody.com Support: tech@signalwayantibody.com

Description

STAT3(Ab-705) Antibody
Rabbit
Polyclonal
Antibodies were produced by immunizing rabbits with synthetic peptide and KLH conjugates. Antibodies were
purified by affinity-chromatography using epitope-specific peptide.
WB IHC IF
Hu Ms Rt
The antibody detects endogenous level of total STAT3 protein.
Peptide-KLH
Peptide sequence around aa.703~707(A-P-Y-L-K) derived from Human STAT3.
STAT3
APRF; Acute-phase response factor; HIES
Swiss-Prot: P40763NCBI Protein: NP_003141.2
1.0mg/ml
Supplied at 1.0mg/mL in phosphate buffered saline (without Mg2+ and Ca2+), pH 7.4, 150mM NaCl, 0.02%
sodium azide and 50% glycerol.
Store at -20°C for long term preservation (recommended). Store at 4°C for short term use.


Application Details

Predicted MW: 88kd

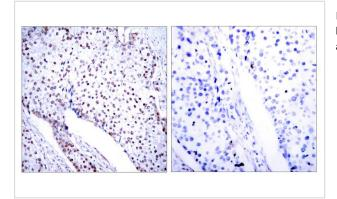
Western blotting: 1:500~1:1000
Immunohistochemistry: 1:50~1:100

Immunofluorescence: IF:1:100~1:200

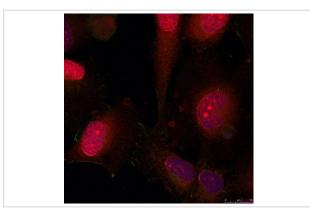
Images



Western blot analysis of extracts from Hela cells using STAT3(Ab-705) Antibody #21045(lane 1



Immunohistochemical analysis of paraffin-embedded human breast carcinoma tissue using STAT3(Ab-705) antibody(#21045).



Immunofluorescence staining of methanol-fixed HeLa cells using STAT3(Ab-705) antibody (#21045, Red).

Background

Transcription factor that binds to the interleukin-6 (IL-6)-responsive elements identified in the promoters of various acute-phase protein genes.

Activated by IL31 through IL31RA.

Heim M H, (1999) J Recept Signal Transduct Res. 19: 75-120.

Takeda K, et al. (1997) Proc Natl Acad Sci USA. 94: 3801-3804.

Catlett-Falcone R, et al. (1999) Immunity. 10: 105-115.

Garcia R, et al. (1998) J Biomed Sci. 5: 79-85.

Bromberg J F, et al. (1999) Cell. 98: 295-303.

Note: This product is for in vitro research use only and is not intended for use in humans or animals.