CCK (26-33) (Non-Sulfated) (Human, Rat, Mouse, Canine) - Antibody for Immunohistochemistry

Catalog# Standard size Price Order

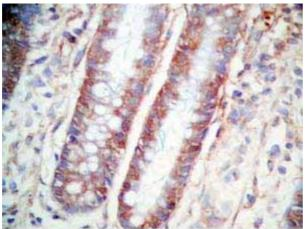
H-069-04 50 μl \$175.00

Product description More information References

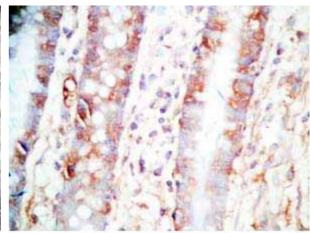
All About Cholecystokinin

Normal Plasma Peptide/Protein Levels

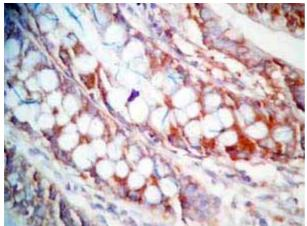
I mage



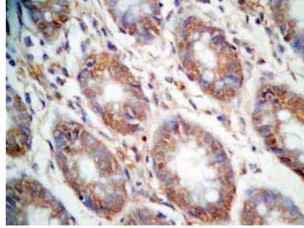
Human colon tissue was stained by Rabbit Anti-CCK (26-33) (H) Antibody (Cat. No.: H-069-04)



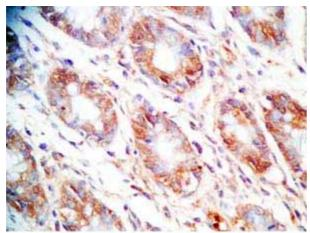
Human colon tissue was stained by rabbit Anti-CCK (26-33) (H) Antibody (Cat. No.: H-069-04)



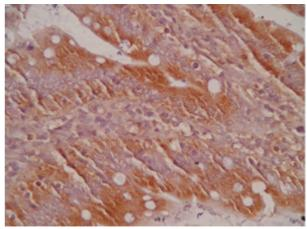
Human colon cancer tissue was stained by Rabbit Anti-CCK (26-33) (H) Antibody (Cat. No.: H-069-04)



Human colon cancer tissue was stained by rabbit anti-CCK (26-33) (H) Antibody (Cat. No.: H-069-04)



Human colon tissue was stained by Rabbit anti-CCK (26-33) (H) Antibody (Cat. No.: H-069-04)



Rat intestin tissue was stained by Rabbit Anti-CCK (26-33) Antiserum (catalog No.: H-069-04)

Thursday 20 December, 2012

11986718 requests since Wednesday 05 April, 2006

Copyright © 2012 PHOENIX PHARMACEUTICALS, INC.